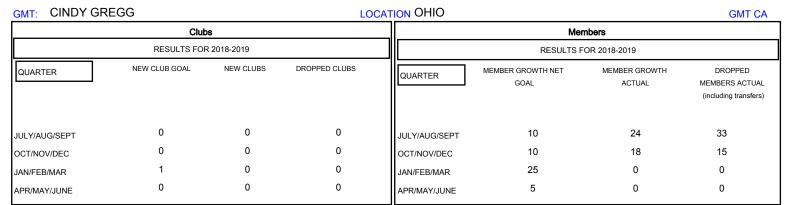
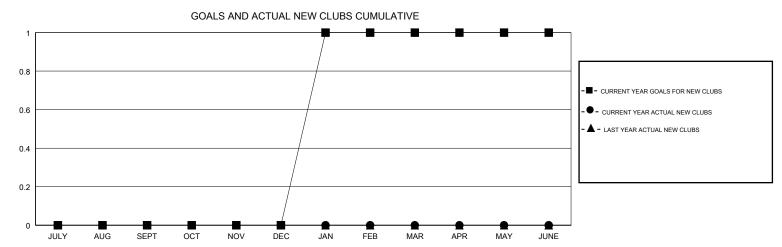


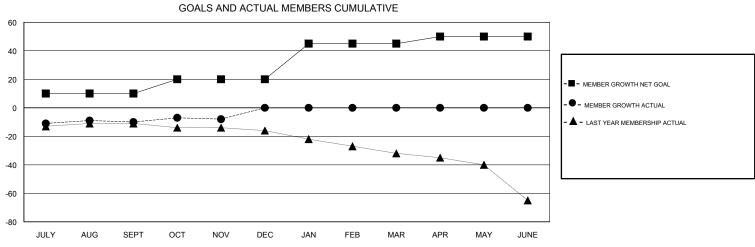
## MONTHLY MEMBERSHIP PROGRESS REPORT

## District 13 OH1

Results as of: 11/30/2018







DROPPED CLUBS: 0  DROPPED MEMBERS		17 CLUBS OF 58 ADDED 1 OR MORE NEW MEMBERS	GENDER DISTRIBU  MALE  FEMALE  Women Percentage Fisca	1,306 (79.06%) 346 (20.94%)	
DECEASED	9	CLICK HERE FOR CUMULATIVE  MEMBERSHIP DATA	TOTAL FAMILY UNIT MEMBERS		282
CLUB CANCELLED	0		FAMILY MEMBERS PAYING HALF DUES		144
OTHER	39				144
TOTAL	48				